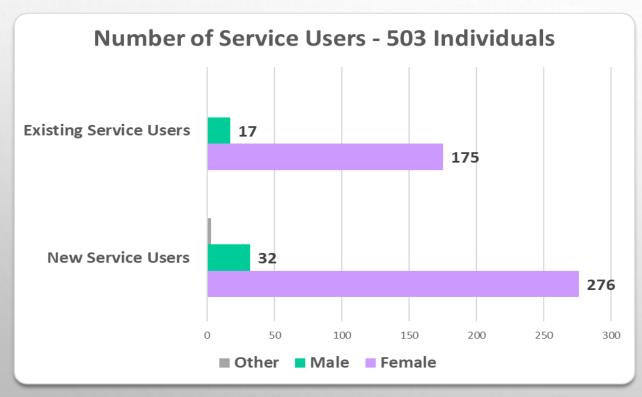
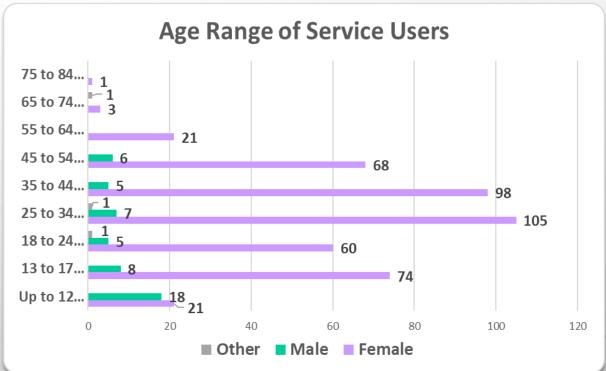
SCICA Rape and Sexual Abuse Specialist Service

SERICC DATA – 1ST APRIL 2020 TO 31ST MARCH 2021

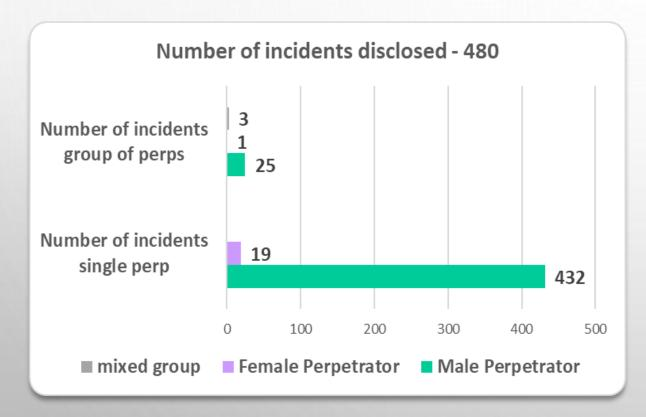
PRESENTED BY REBEKAH BRANT

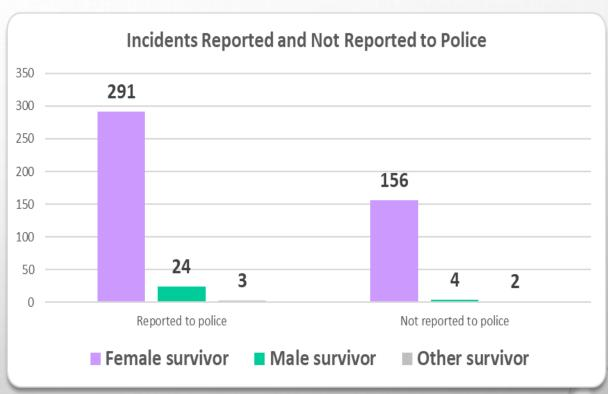
How many victims and survivors (and their families) in Thurrock reached out for specialist sexual violence and sexual abuse support services & how old were they?





How many incidents were disclosed & did survivors chose to report to police?





As a comparison for the same period reports to **Essex Police** were:

Athena Records

Hour/Day	Mon	Tue	Wed	Thu	Fri	Sat	Sun	Total
00	0	1	4	1	0	1	2	9
01	1	0	1	0	7	0	0	9
02	0	1	1	2	0	1	0	5
03	0	0	0	0	1	2	0	3
04	0	0	1	0	0	0	0	1
05	1	0	1	4	1	0	1	8
06	0	0	0	1	1	0	0	2
07	0	1	1	0	0	0	0	2
08	2	0	4	1	1	0	1	9
09	4	3	5	2	2	0	0	16
10	3	2	5	4	3	3	2	22
11	2	9	6	3	3	1	0	24
12	5	3	3	4	3	5	7	30
13	1	5	0	6	5	5	3	25
14	5	10	6	5	11	2	1	40
15	7	4	10	6	1	2	5	35
16	6	3	3	5	6	3	3	29
17	1	6	4	11	1	4	0	27
18	3	5	1	8	7	1	3	28
19	2	0	2	2	1	2	2	11
20	3	2	3	6	6	0	3	23
21	2	2	1	4	6	1	1	17
22	1	3	3	1	0	3	6	17
23	1	1	1	2	1	1	2	9
Total	50	61	66	78	67	37	42	401

10 Top 10% 20 Top 11%-20% Who are the Perpetrators of Rape and Sexual Abuse against victims and survivors in Thurrock?

